Builders' Conference-Builders' Conference App

How to use the Builders' Conference App on the OFA platform



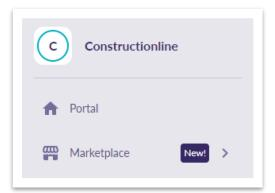


The Builders' Conference App

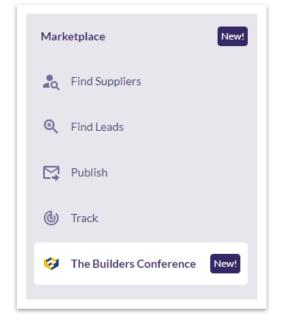
The Builders' Conference App......3

The Builders' Conference App

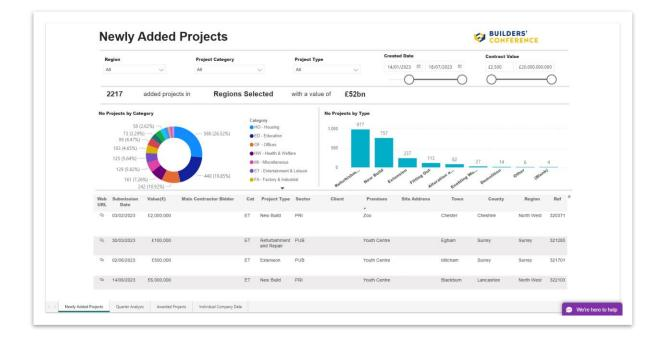
1. To access **"The Builders' Conference"** App, go to **"Marketplace"** on the portal menu.



2. Click "The Builders' Conference".



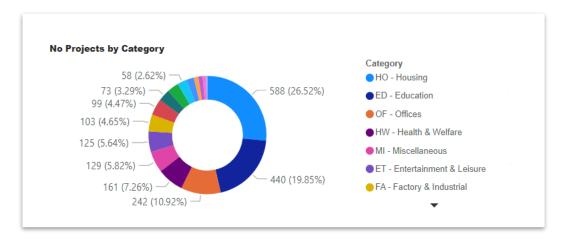
3. The first page is **"Newly Added Projects".** This will show all new projects added into the network.



- 4. You can use the filters at the top to filter by
 - a. Region
 - b. Project Category Categories of industries for example Education, Agriculture
 - c. Project Type
 - d. Created Date
 - e. Contract Value

Region		Project Category	Project Type	Project Type			Contract V	alue
All	\sim	All 🗸	All	\sim	14/01/2023 🖾	18/07/2023 🖾	£2,500	£20,000,000,000
					0-	———————————————————————————————————————	\bigcirc	———————————————————————————————————————
2217	added projects in	Regions Selected	with a value of	£52bn				

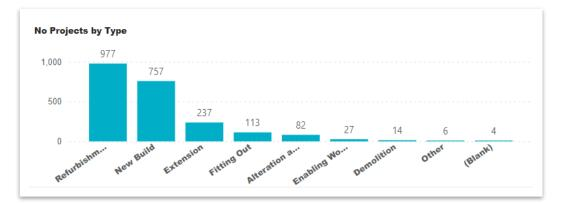
5. "No. Projects by Category" will show you the percentages of projects by Category.



6. You can click on any segment of the chart to only show projects within that Category.



7. "No. Projects by Type" will show you the amount of projects by Type.



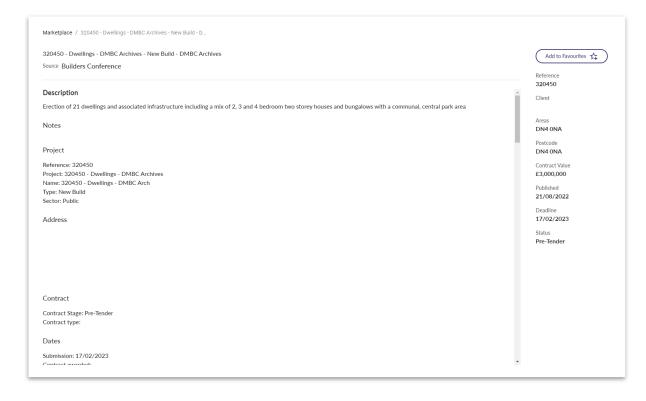
8. You can click on segment of the chart to only show projects within that Type.

No P	rojects by Cate	gory				Ŧ 62 ···	No Projects by	Туре					
22 (0.99%)				e gory O - Housing		1,000	977						
	43 (1.94% 78 (3.52%) -	.) —	206 (9.29%)	• E	D - Education			757					
	37 (1.67%) —	- 🚩			F - Offices		500						
	58 (2.62%) —	-		-	W - Health & Welfa	re			237 113	82			
	63 (2.84%) -			-	II - Miscellaneous T - Entertainment 8	1	0				27 14	6	4
	70 (3.16	%)	201 (9.07%)		A - Factory & Indust		Refurbishm	New Build	ension Fitting Out	ation a Enabling Wo	Demolition	Other (Blan	he.
		98 (4.42%) —		-	•		Refu	M. F.	Fit Alter	Enabri	De		
Web URL	Submission Date	Value(£)	Main Contractor Bidder	Cat	Project Type	Sector	Client	Premises	Site Address	Town	County	Region	Ref
ଭ	30/03/2023	£100,000		ET	Refurbishment and Repair	PUB		Youth Centre		Egham	Surrey	Surrey	32128
Ø	31/03/2023	£600,000		PE	Refurbishment and Repair	PRI		Wind Farm		Lairg Highlands	Scotland	Scotland	3210
Q	16/05/2023	£900,000		PE	Refurbishment and Repair	PRI		Wind Farm		Biggar Strathclyde	Scotland	Scotland	3214
Q	08/06/2023	£1,200,000		PE	Refurbishment and Repair	PRI		Wind Farm		Cumberhead Lanarkshire	Scotland	Scotland	3215

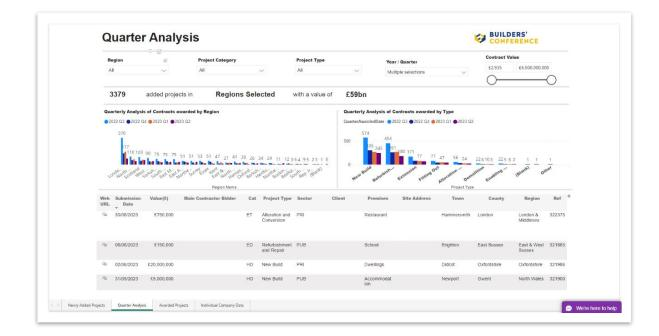
9. The table at the bottom of the page gives you further information about specific projects, including the Submission Date, the Value of the contract, the Client, and Site Address.

Web	Submission	Value(£)	Main Contractor Bidder	Cat	Project Type	Sector	Client	Premises	Site Address	Town	County	Region	Ref
URL	Date	value(x)	mani oontaotoi baaci	our	index i pe	000101	onent	•	one maness		oounty	negion	
Ø	03/02/2023	£2,000,000		ET	New Build	PRI		Zoo		Chester	Cheshire	North West	32037
Q	30/03/2023	£100,000		ET	Refurbishment and Repair	PUB		Youth Centre		Egham	Surrey	Surrey	32128
ଡ	02/06/2023	£500,000		ET	Extension	PUB		Youth Centre		Mitcham	Surrey	Surrey	32170
Ø	14/06/2023	£6,000,000		ET	New Build	PRI		Youth Centre		Blackburn	Lancashire	North West	32210

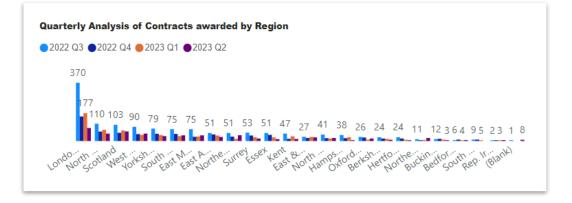
10. You can click "Web URL" to view that project in "Marketplace Find".



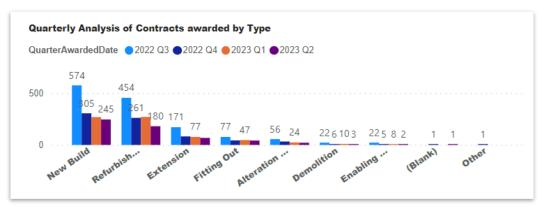
11. **"Quarter Analysis"** will show you a quarterly comparison of projects awarded by Region and Type.



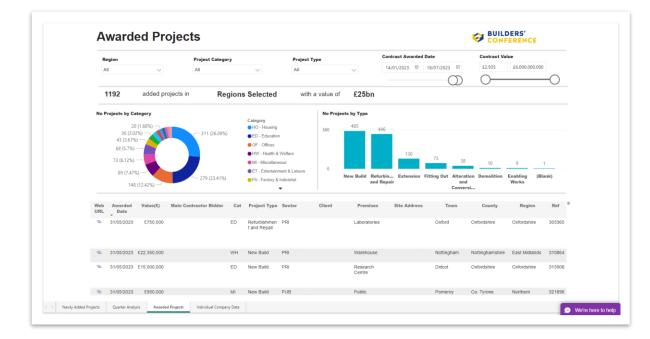
12. The first chart shows the number of projects awarded per region in each quarter of the year.



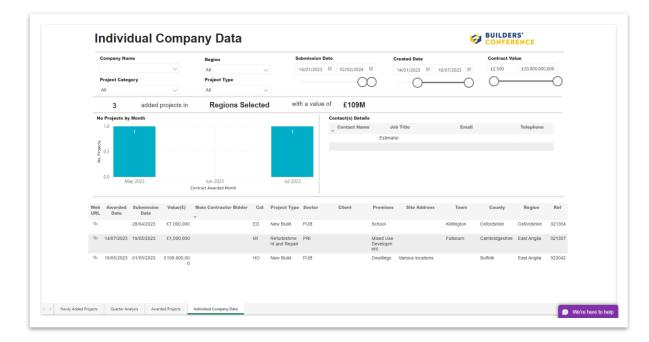
13. The second chart shows the number of projects awarded by type in each quarter of the year.



14. **"Awarded Projects"** will show you awarded projects only, by Category and Type. You can filter by Region, Project category, Project Type, Awarded Date and Contract Value.



15. **"Individual Company Data"** will show you all projects that a particular company is involved with as a Bidder or Client.



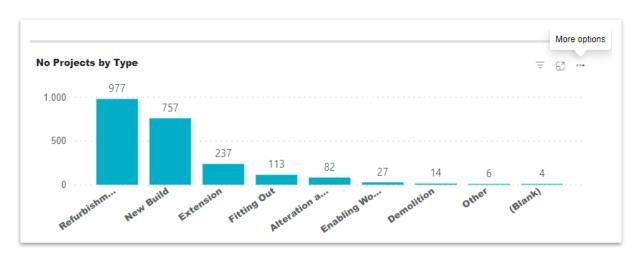
16. Use the "Company Name" filter to select a specific company or group of companies.

Company Name		Region		Submission Date		Created Date		Contract V	alue
All	\sim	All	\sim	14/01/2023 🖾	02/02/2024 🖾	14/01/2023 🖾	18/07/2023 🖾	£2,500	£20,000,000,000
Project Category		Project Type			\bigcirc	\bigcirc		\bigcirc	(
All	\sim	All	\sim		\sim	\bigcirc	\bigcirc	\bigcirc	

17. The chart on the left shows the number of projects awarded each month.



- 18. You can view Key "Contact Details" on the right.
- 19. You can **"Export"** any data show by hovering over the data until you see the three dots.



20. Then click "Export Data".

